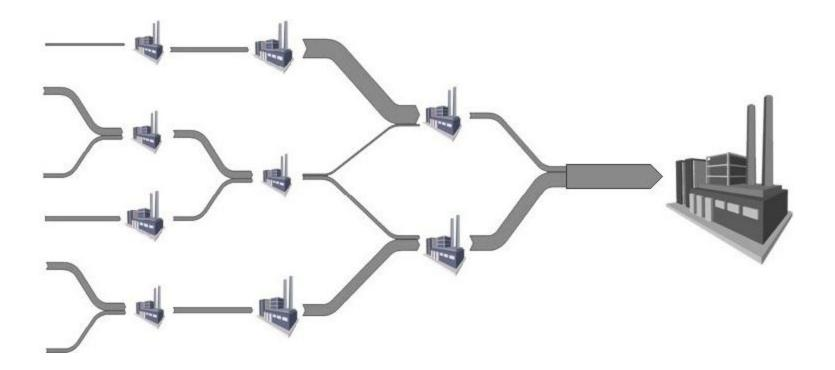


Bettina Joa

A low-effort approach to determine water use from cradle-to-grave

50th LCA Discussion Forum "Water in LCA"

Challenge

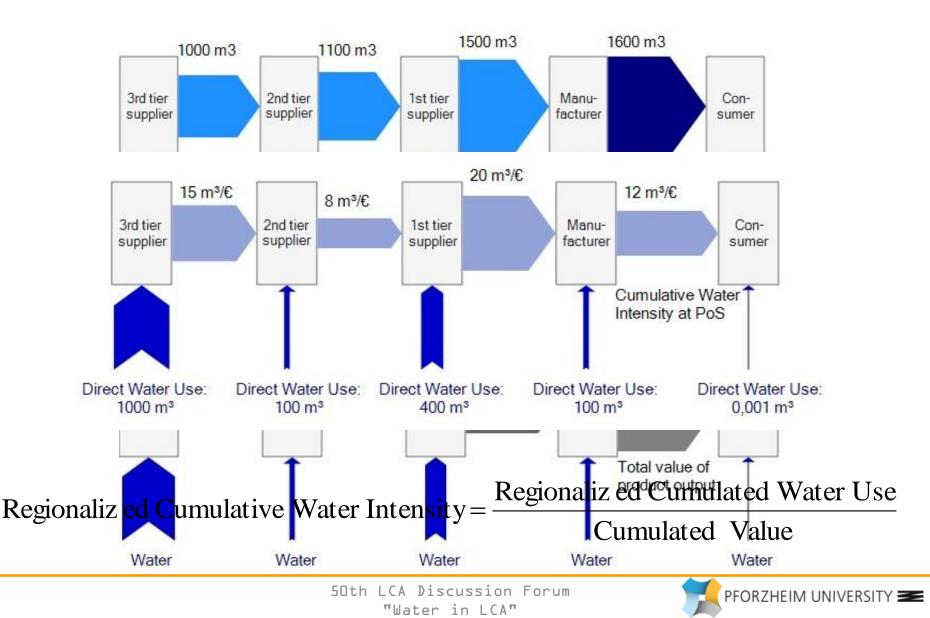


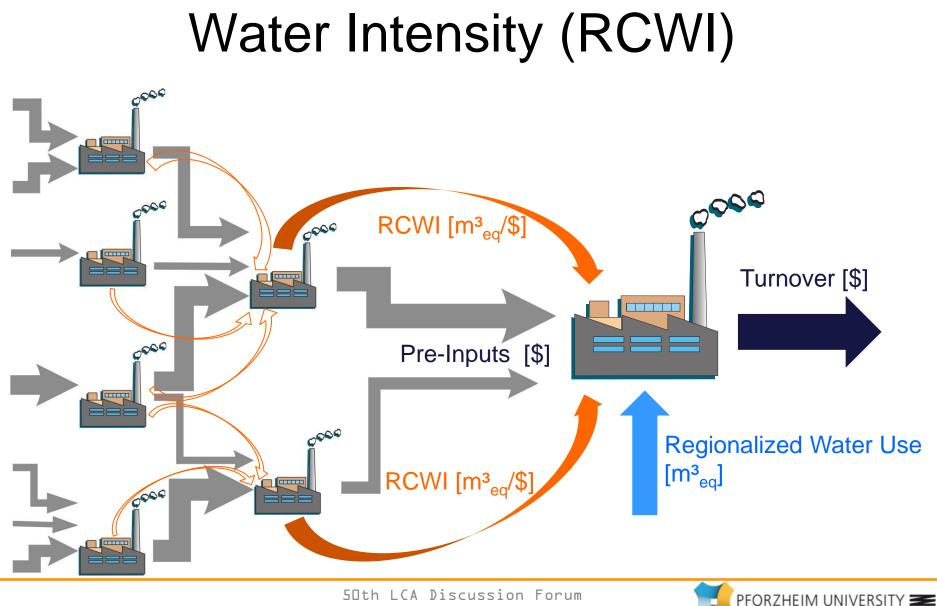
Collection of Data?

50th LCA Discussion Forum "Water in LCA"

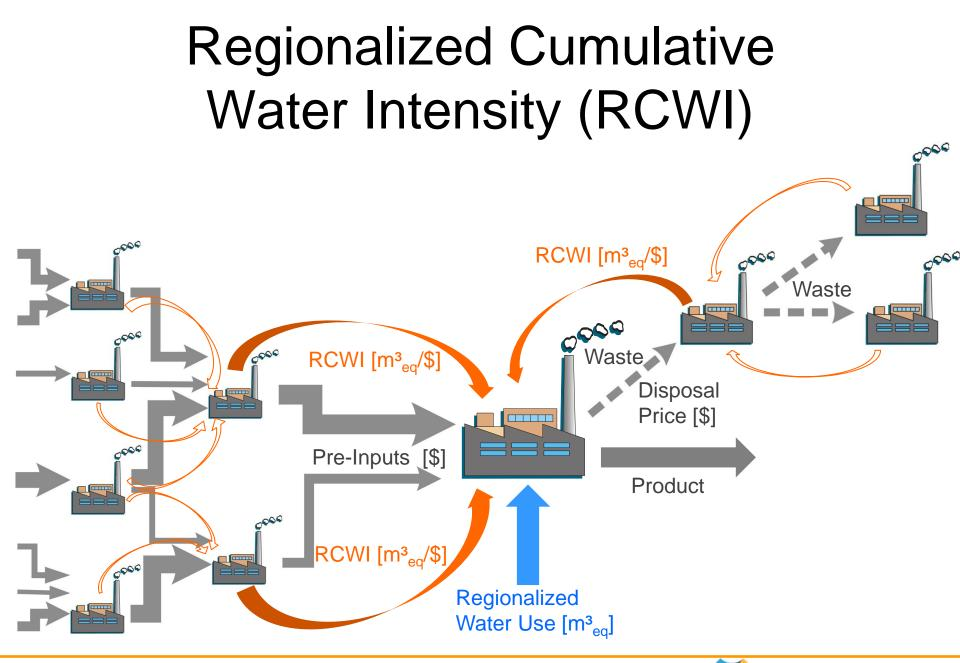


Idea

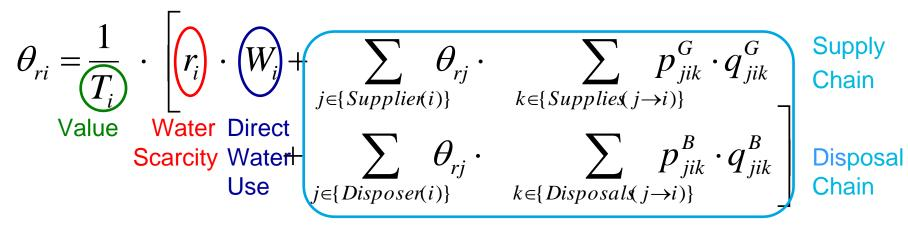




Regionalized Cumulative



Calculation



Indirect WaterUse

- θ_{ri} : RCWI of Company i
- T_i: Turnover of Company i
- r_i: Regionalization Factor for location of Company i
- W_i: Water use of Company i
- θ_{rj} : RCWI of Company j

q_{jik}^G: quantity of product k ("good") that Company i purchases from supplier j

p_{jik}^G: price of product k ("good") that Company i purchases from supplier j

q_{jik}^B: quantity of waste k ("bad") that Company i delivers to disposer j

p_{jik}^B: disposal price of waste k ("bad") that Company i delivers to disposer j





Contact person: Bettina Joa bettina.joa@hs-pforzheim.de http://umwelt.hs-pforzheim.de

Thank you for your kind attention!

Acknowledgement: We gratefully thank the German Federal Ministry of Education and Research (BMBF) for funding this work under the "FHprofUnt" funding line (grant no. 1769X09)