

Federal Department of Economic Affairs, Education and Research EAER

Agroscope











Outline

- Background of problem
- Overview of nutritional-LCA (n-LCA)
- Measures of nutrition and health
- Implementing n-LCA
- Key gaps and challenges in n-LCA
- Conclusion

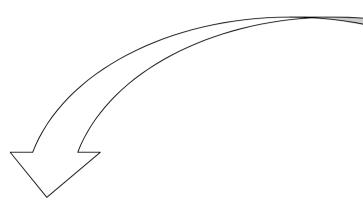








Production vs. Consumption Perspective





Production



Consumption






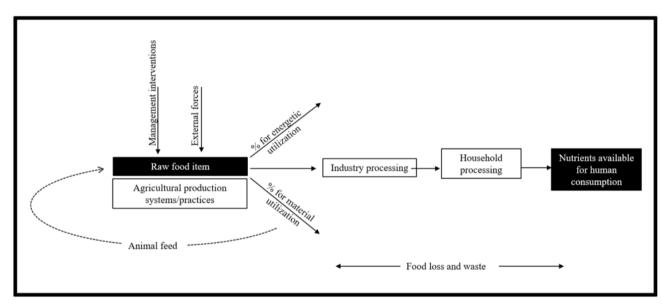






Influence of production on nutrient-contents





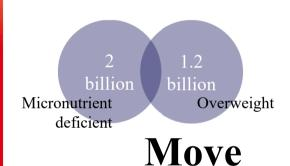




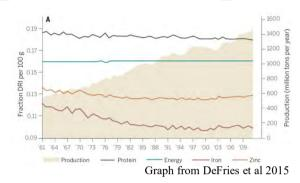




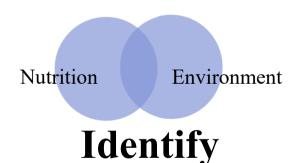
Nutritionally-responsible food production




Move the needle towards optimizing agriculture on a nutrient-content basis



Help combat the homogenization of food supply



Identify tradeoffs and synergies to differentiate & optimize production systems



Nutrient-content

Inform Inform consumers to make healthier choices

Ashley Green





5





What is Nutritional-LCA (n-LCA)



Environmental LCA

Well-established









Applications of n-LCA

- Mass or kcal
- Nutrients vs. nutrition (e.g., ECM milk)
- Single nutrients
- Human health metrics
- Nutrient metrics











Nutrient Indices

- Nutrient indices are used to rank and compare foods based on their nutrient composition
 - Explains if a population can meet nutrient requirements
 - No perfect index exists → important to understand points of differentiation

$$NR9 = \sum_{i=1}^{n} \frac{1}{n} \frac{\binom{nutrient_i}{/Calories_j}}{DRI_i};$$

$$i = nutrient,$$

$$j = food item$$

Qualifying Nutrients	Disqualifying Nutrients
Protein	Added sugar / Total sugar
Fiber	Sodium
Vitamin A	Saturated Fat
Vitamin C	
Vitamin E	
Calcium	
Potassium	
Iron	
Magnesium	







Nutrient Indices: Selected Points of differentiation

Weighting

- Weighting basis
 - Nutritional deficiencies
 - Bioavailability
 - Health outcomes
 - Energy needs



Capping

- Capping basis
 - 100% DRI

groscope







Nutrient diversity metrics

- Nutrient diversity metrics measure the heterogeneity of diets, food supply, and production systems
- Food quantity vs. Nutrients
- Higher computational complexity

Rao's Quadratic
Entropy
$$= \sum_{i=1}^{s-1} \sum_{j=i+1}^{s-1} d_{ij} p_i p_j$$



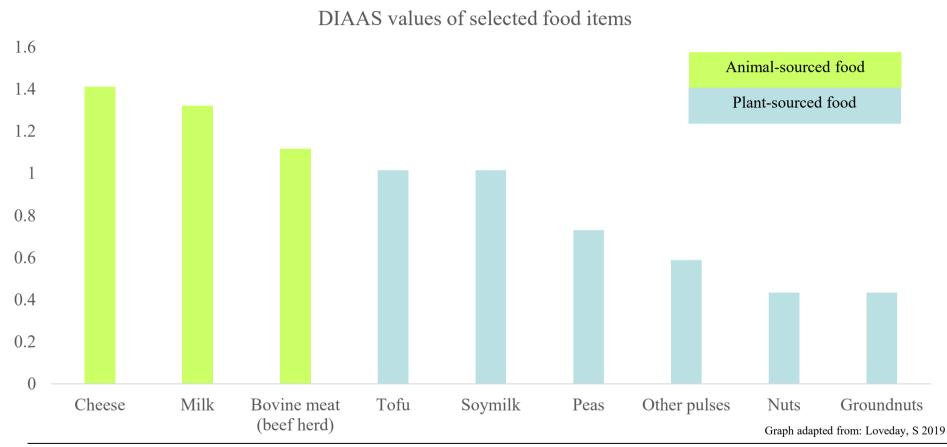
 $i = foodn, j = foodn_{+1}$ where p = relative abundance of food item i and d = the dissimilarity between foods i,j measured by differences in nutritional composition







Nutrient quality metrics



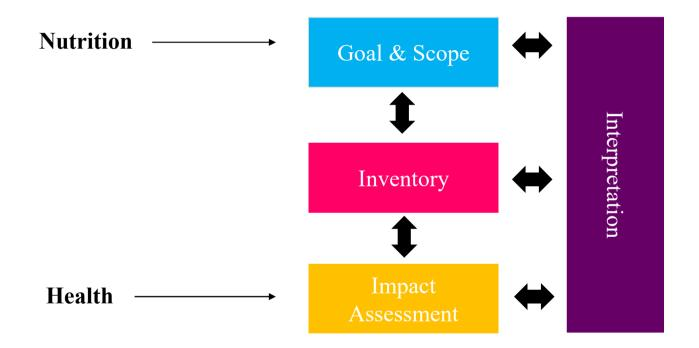








⋈ ♥ How do we integrate nutrition / health?







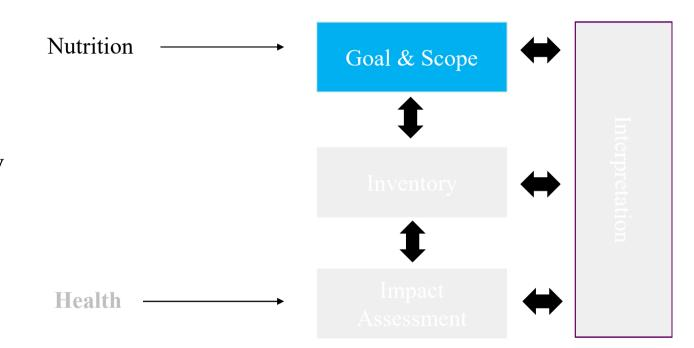




How do we integrate nutrition / health? Functional Unit

Functional Unit

- Definition?
- Secondary vs. Primary integration
- Disqualifying nutrients?











Nutritional-functional unit

Results change when accounting for nutrition

- Impacts change
 - Animal vs. plant-based foods on a protein-basis
- Tradeoffs change
 - Organic systems vs. conventional



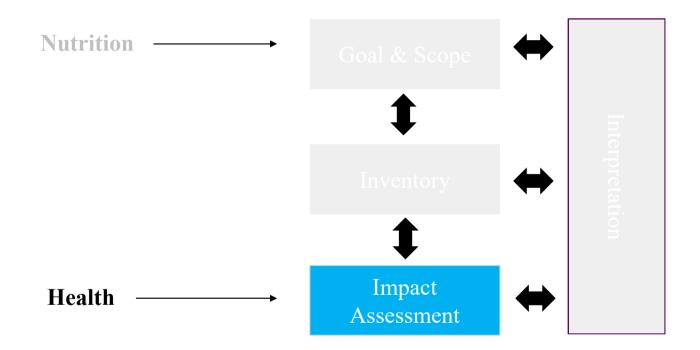








How do we integrate nutrition / health? Impact phase



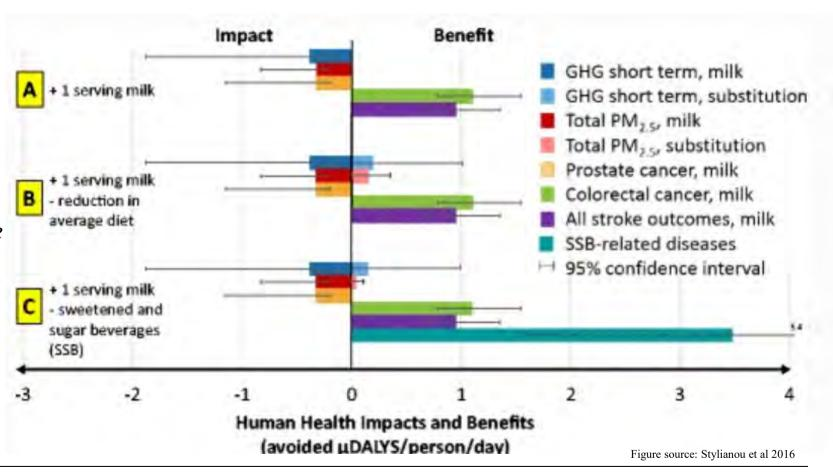




V

Human health metrics & Impact Phase

DisabilityAdjusted Life
Years are a
common measure
of human health
in LCA









Challenges in n-LCA: Comprehensive nutrition and health metrics

- Increased inclusion of nutrient quality and nutrient diversity
- Enhanced metrics reflective of interaction factors, bioavailability
- Better understanding of the uncertainty in studies and metrics that rely on correlations between food and health

groscope



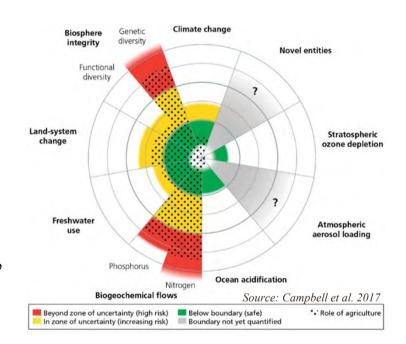






Challenges in n-LCA: Increased data availability and quality

- Quantify nutritional flows
- Broaden the range of environmental impacts
- Address issues of non-representativeness (e.g., globally-averaged data)





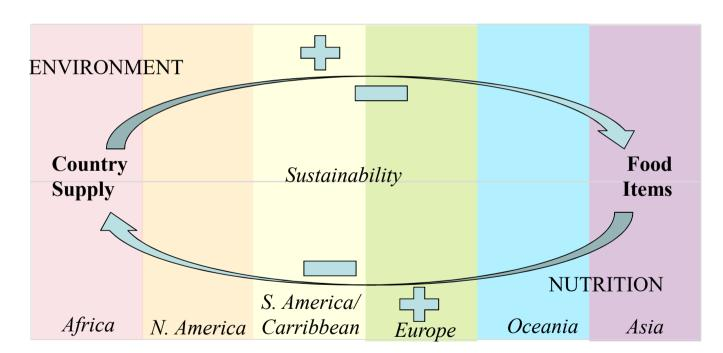






Forthcoming case study

We are finalizing a regionally-explicit case study at the **country and food item** levels to test the applicability of n-LCA











Key Questions of forthcoming n-LCA case study

■ Which metrics are more suitable for the functional unit and for what questions?

How should metrics be applied (e.g., capping, disqualifying nutrients, weighting factors, nutrient selection)?

- How should impact results be interpreted (e.g., relative vs. absolute measures)?
- How do environmental impacts of food items or the food supply change when evaluated on a nutritional basis?
- How should we handle issues of scaling and normalization for different nutritional metrics, within LCA?

groscop

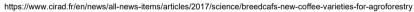




Q

Discussion







https://www.thelocal.ch/20130920/swiss-farmers-milk-worlds-highest-subsidies



